
SPXFLOW

CombiPro

Heavy duty process pump according to API 610, API 682, API 685





> Johnson Pump®

The Combi system is a modular programme of single stage centrifugal pumps with a high degree of interchangeability of parts between the different pump constructions.

The Combi pumps cover an extensive series of centrifugal pumps which can be supplied as horizontal, vertical and submerged pumps. A number of standards were taken into account in the designing of this pump series; EN 733 (DIN 24255), EN 22858 (ISO 2858 / DIN 24256), ISO 5199 and API 610.

Based in Charlotte, North Carolina, SPX
FLOW (NYSE: FLOW) is a multi-industry
manufacturing company with operations
in more than 35 markets worldwide. SPX
FLOW's innovative, world-class products and
highly-engineered solutions are helping to
meet the needs of a constantly developing
world and growing global population. You'll
find our innovative solutions in everything from
dairy plants and power plants to oil and gas
pipelines, and the power grid. SPX FLOW is
really everywhere you look.

We help our customers around the globe expand and enhance their food and beverage, power and energy and industrial production processes. For more information, please visit www.spxflow.com

The reliable Pro!

CombiPro is a series of horizontal centreline supported centrifugal pumps.

The design of CombiPro is based on the American Petroleum Institute standard "Centrifugal Pumps For General Refinery Services", also known as API 610.

Satisfying this standard, the CombiPro meets the high level performance requested by refineries and petrochemical industries.

The CombiPro is part of the CombiSystem, a modular concept of single stage end-top centrifugal pump families, all sharing the same basic hydraulic design with a high degree of interchangeability between parts and sub-assemblies.

The seal chamber is designed to fit all types of seals, especially API682 cartridge seals. The multifunctional pump cover and the integrated design of pump, base plate and accessories enable the use of standard constructions for all API682 seal plans.

For seal less applications the CombiPro can be equipped with a magnetic coupling in accordance with API685

Each CombiPro pump is mounted on a sturdy welded steel base plate with reinforced pedestals and bracket support, conforming to API 610. This reliable rigid construction extends the duty life of bearings and seal and enables trouble-free operation under severe process conditions.

CombiPros are available as API 610 OH2, OH3, OH5 and VS4 compliant variants.



Test bed SPX Flow Technology in Assen, the Netherlands

CombiPro



TYPICAL CHARACTERISTICS

- Designed according to the latest requirements of API 610
- Suitable for all common API 682 cartridge seal makes
- Seal less design option in accordance with API 685
- Fully integrated design of pump, motor, base plate and accessories
- All pumps come with specially designed rigid base plates in accordance with API 610
- Computer aided design of geometry of all hydraulic parts
- Outstanding hydraulic performance, verified by actual test results
- Most suitable centreline mounted, end-suction pump for chemicals and hydrocarbon duties


TECHNICAL DATA	
92,460 GAL/H/350 M³/H	
525 FEET / 160 M	
508 PSI / 35 BAR (3500 KPA)	
-22 °F - + 662 °F / -30 °C - + 350 °C	
300 MPAS / CP	
3600 RPM	

Typical product applications

Trouble-free operation under every process condition!

PROCESS INDUSTRY

The CombiPro is the SPX FLOW Johnson Pump process pump for refineries and (petro) chemical industries. Its sturdy construction, its specially designed 'tailor-made' base plate and its versatility to fit a great number of seals or magnetic coupling enable trouble-free operation under every process condition, resulting in long Mean Time Between Failure and low cost of ownership.







Features and benefits

HYDRAULIC PERFORMANCE

- implementation of the latest hydraulic research results
- improved NPSH
- excellent over-all hydraulic performance

FLANGES

- according to ANSI B16.5, 300 lbs RF, 150 lbs RF
- stock finish, smooth finish

PUMP CASING

- centreline supported
- end suction type
- available with integrated cooling or heating chamber
- welded and flanged drain connection

TWO IMPELLER TYPES

- closed impeller
- half open
- dynamically balanced
- clearances according to API610
- suitable for liquids with solids
- easy to clean when pumping sticky liquids
- fully interchangeable

IMPELLER CAP NUT

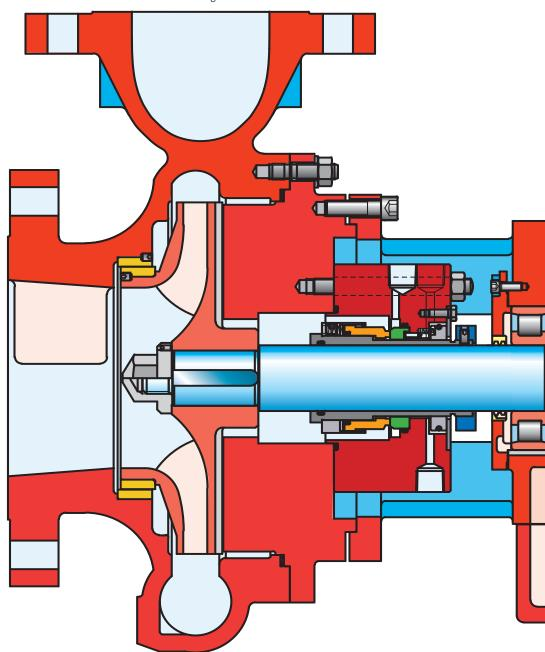
- positively locked with stainless steel set screw
- in accordance with API 610

WEAR RINGS

- one in pump casing, one on impeller
- secured against co-rotation by means of stainless steel set screws
- replaceable
- extending pump life

SHAFT SEALING

- standardised seal chamber design to fit all recognised API 682 seal configurations
- welded and flanged seal plan connections
- seal less design with magnetic coupling
- all standardised seal chamber designs avaliable as full cartridge seal



PRESSURE PARTS

- designed with a corrosion allowance of at least 3 mm
- guaranteeing an adequate duty life for every application

BASE PLATE

- all CombiPro pumps are assembled as complete units on a sturdy API 610 designed base plate.
- integrated welded and fabricated drain pan design with flanged drain connection, in stainless steel optional
- the strong modular concept of the design enables the optimum base plate configuration for each pump/motor combination to be selected by computer and assembled from standardised components.

BEARING BRACKET

- robust design
- optional oil-cooling cover
- large openings

CASING GASKET

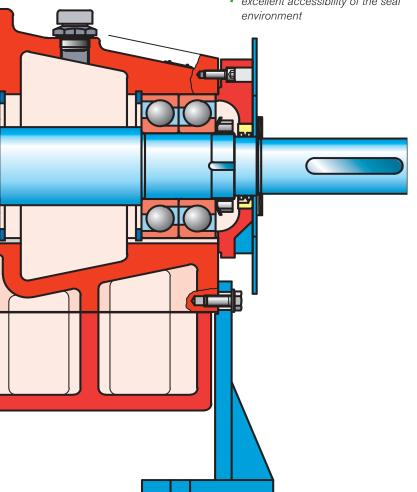
cannot be overstretched

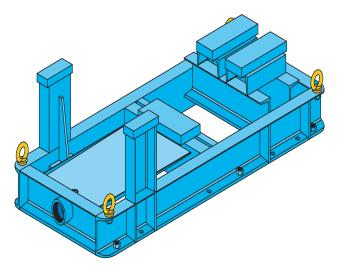
spiral wound

burst proof

metal to metal fit

- dimpled locations for accurate vibration measurements
- longer bearing life
- maintaining optimum service temperature of the lube oil
- excellent accessibility of the seal





BEARING

- oil lubricated bearing construction
- roller bearing at pump end
- double row angular contact ball bearing at drive end
- providing bearing life of over 25,000 hours
- retaining radial forces
- providing axial thrust

COUPLING GUARD

- non-sparking design
- meets all safety requirements for rotating equipment
- all rotating parts between bearing bracket and motor are fully protected

PUMP SHAFT

- · robust design
- · minimal shaft deflection
- deflection less than 0,002 in/0.05 mm at the seal face
- extending duty life of seal and bearings

BEARING BRACKET

SUPPORT

- reinforced construction
- minimised shaft misalignment
- ensures optimal rigidity of the entire pump construction
- extending duty life of seal and bearings

Impellers

The CombiPro is provided with 2 different types of impellers:

CLOSED IMPELLER

Provided with back vanes to ensure a good circulation of flushing liquid and to minimise the risk of pollution of the shaft sealing environment. Renewable wear ring at suction side. Clearances between impeller and pump casing in accordance with API.



Consisting of a shaped front wear plate mounted in the pump casing and a front plate-less impeller running against the wear plate with narrow clearance. Easy to clean if the pumped liquid sticks to the internal of the impeller.





Shaft sealing

- Standardised design to fit all recognised API 682 seal configurations:
 - single seal construction
 - dual seal construction (unpressurised and pressurised)
- In all common API conform constructions:
 - pusher type
 - with bellows
 - with bellows, high temperature (>392°F/200°C)
- All of them available as full cartridge seals in a large variety of materials, including optional heated seal chambers
- Seal less design in accordance with API 685

Lubrication

- A constant level oiler with cage protected sight glass ensures optimal lubrication conditions.
- Bull's-eye sight glass with oil level indication allows permanent visual control of oil level and condition.
- Breather with micro-filter equalizes pressure differences inside the bearing bracket, but prevents water from entering into the bearing bracket.
- Provisions are made to mount an optional cooling chamber to the bearing bracket to maintain the optimum service temperature of the lubricating oil.

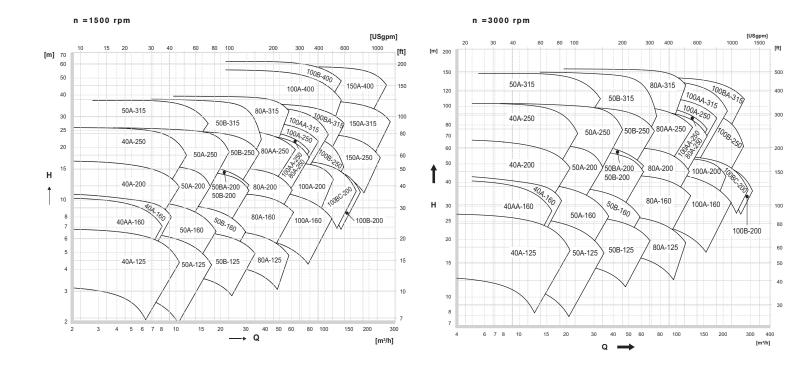


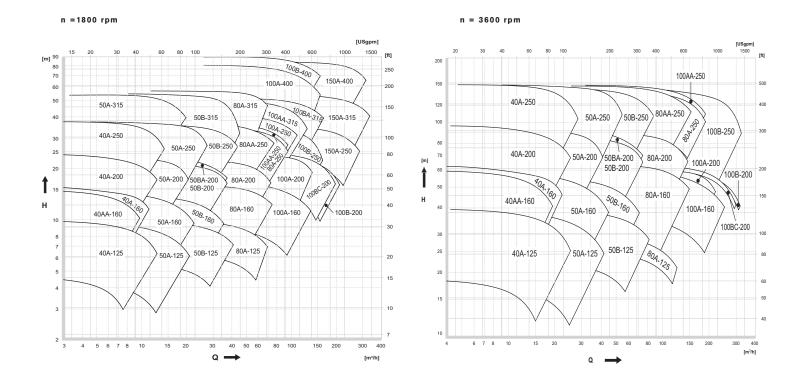
API Material combinations

- S-1 Carbon steel with cast iron impeller
- **S-6** Carbon steel with 12% chrome impeller
- S-8 Carbon steel with stainless steel 316 impeller
- C-6 12% Chrome with 12% chrome impeller
- A-8 Stainless steel 316 with stainless steel 316 impeller
- D-1 22% Duplex with 22% duplex impeller
- **D-2** 25% Super duplex with 25% super duplex impeller

Other material combinations, for example Titanium, as specified by customer demand

Hydraulic performance data





Subject to alterations

CombiPro

Heavy duty process pump according to API 610, API 682, API 685

SPXFLOW



CombiPro mag drive API 685

CombiProLine API 610 OH3



CombiProSump API 610 VS4

Your local contact:

www.spxflow.com/en/johnson-pump/where-to-buy/

SPX FLOW TECHNOLOGY ASSEN B.V.

Dr. A.F. Philipsweg 51, 9403 AD Assen

P.O. Box 9, 9400 AA Assen, THE NETHERLANDS

P: +31 (0)592 37 67 67

F: +31 (0)592 37 67 60

E: johnson-pump.nl.support@spxflow.com

SPX FLOW TECHNOLOGY

1625 Hunter Road, Suite B

Hanover Park, Illinois, 60133, USA

Phone: +1 (847) 671 7867

E-Mail: johnson-pump.americas.industrial@spxflow.com

SPX FLOW reserves the right to incorporate our latest design and material changes without notice or obligation.

Design features, materials of construction and dimensional data, as described in this bulletin, are provided for your information only and should not be relied upon unless confirmed in writing. Please contact your local sales representative for product availability in your region. For more information visit www.spxflow.com and www.johnson-pump.com. The green ">">" and "X" are trademarks of SPX FLOW, Inc...

JP_471_USA Version: 02/2016 Issued: 02/2016

COPYRIGHT © 2016 SPX FLOW, Inc.